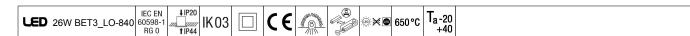
Beta 3



96634487 BETA 3 3200-840 HF LRO Q600




Beta 3

A square ceiling recessed LED luminaire. Fixed output LED driver. Class II electrical, IP44 IP20, Impact strength: IK03. Body: sheet steel, white (close to RAL9016). Diffuser: Opalised PMMA with micro-prismatic foil inlay. Supplied with safety wire. Complete with 4000K LED.

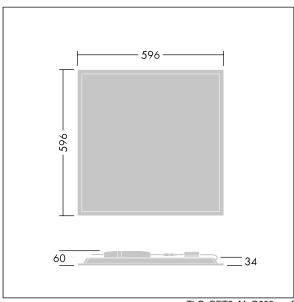
UGR < 19 and L65 < 3000 cd/m² as per EN 12464

Dimensions: 596 x 596 x 34 mm Luminaire input power: 26 W Luminaire luminous flux: 3200 lm Luminaire efficacy: 123 lm/W

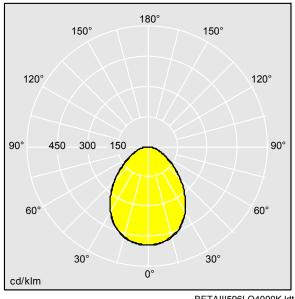
Weight: 2 kg



TLG BET3 F MREQ.jpg



TLG_BET3_M_Q600.wmf



BETAIII596LO4000K.ldt

Lamp position: STD - standard

Light Source: LED

Luminaire luminous flux*: 3200 lm Luminaire efficacy*: 123 lm/W Colour Rendering Index min.: 80

Ballast: 1 x 87500957 LC 30/700/42 fixC SRL ADV2

LOR: 1,00 ULOR: 0,00 DLOR: 1,00

Correlated colour temperature: 4000 Kelvin Chromaticity tolerance (initial MacAdam): 3

Rated median useful life*: L80 50000h at 25°C

Luminaire input power*: 26 W Power factor = 0.95

Dimming: FIX

Maintenance category: D - Enclosed IP2X

All values marked with an * are rated values. Thorn uses tried and tested components from leading suppliers, however there may be isolated instances of technology-related failures of individual LEDs during the rated product lifetime. International standards set the tolerance in initial flux and connected load at ±10%. Unless stated otherwise, the values apply to an ambient temperature of 25°C.